# Prius

# Ai1

## ALL IN ONE EXPANDABLE LOW BED

Expandable bed platform designed specifically to accommodate a wide range of patient profiles. No longer will hospitals be at risk when larger patients are admitted and sent to a med-surg unit. The Ai1 has you covered.



### **BED FRAME SPECIFICATIONS**

Expandable Length:	80" - 84" - 88"
Expandable Width:	35" - 42" - 48"
Pt. Weight Capacity:	550 lbs
Safe Work Load:	600 lbs
High Height:	31"
Low Height:	>10"
Castor Diameter:	5"
Positioning:	0-70° Head Angle, 0-35° Foot Angle
Trendelenburg:	14° Trend / Reverse Trend
Mattress Dimensions:	36" - 48" Wide, 80" - 88" Long
<b>Power Requirements:</b>	115 VAC, 60 Hz, 4 AMP
Safety Standard:	IEC60601-2-52

# ALL IN ONE EXPANDABLE LOW BED

Provides you, the caregiver, with peace of mind, and your patient with world class care and comfort



## **PRIUS HEALTHCARE USA**

Creating innovation and difference

T (813) 854-5464 E info@priushc.com W www.priushcusa.com

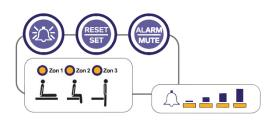
160 SCARLET BLVD OLDSMAR, FL 34677

**PRIUS HEALTHCARE USA** Creating innovation and difference



priushcusa.com

Perfect for patients and caregivers



## **3-Zone Bed Exit Alarm**



In-Bed Scale



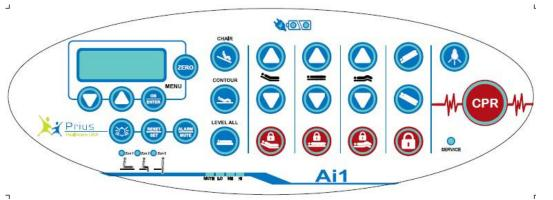
Under Bed Light

## Ai1 All in one expandable low bed

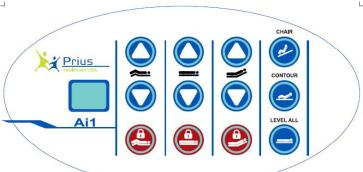


- Expandable width from 35" 42" 48"
- Expandable length from 80' 84" 88"
- 600 lb. SWL, 550 lb. max pt. weight
- Low Bed height under 10 inches
- In-bed patient weight scale
- Cardiac chair
- Nurse call communications
- 3-zone bed exit alarm
- On-board backup battery
- Integrated hospital-grade auxiliary outlet
- In-rail patient controls
- Patient handset
- Safety stop technology
- One push CPR





Side Rail Controls



The Ai1 med-surge bed frame is ideal for fall prevention



Central lock & steer castors



Safety Stop Technology





Low height under 10"